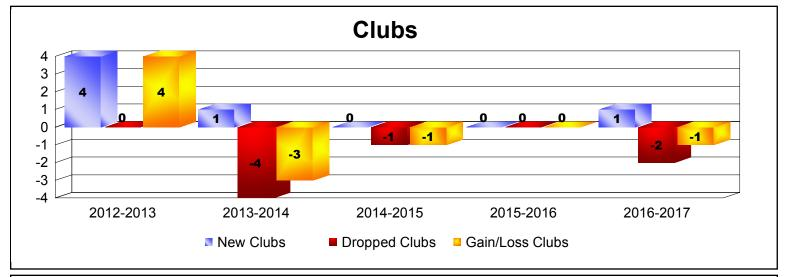
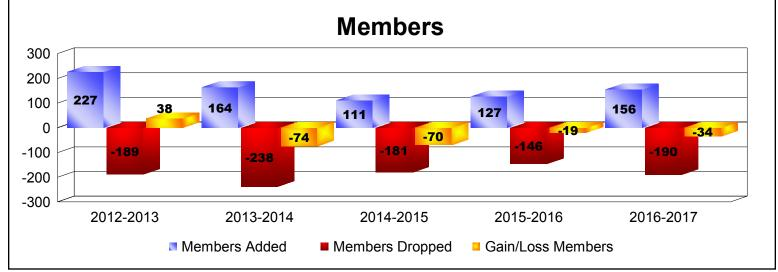
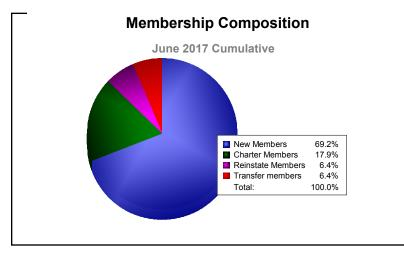
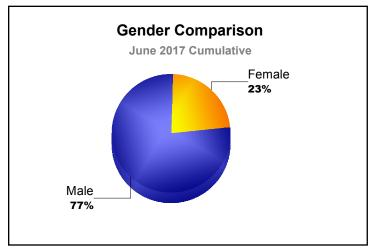
District 26 M3 As of June 2017 Cumulative

Year	New Clubs	Dropped Clubs	Gain/ Loss Clubs	New Members	Charter Members	Reinstate Members	Transfer Members	Total Member Added	Total Members Dropped	Gain/ Loss Members
2012-2013	4	0	4	118	101	4	4	227	-189	38
2013-2014	1	-4	-3	111	39	7	7	164	-238	-74
2014-2015	0	-1	-1	107	0	2	2	111	-181	-70
2015-2016	0	0	0	113	2	7	5	127	-146	-19
2016-2017	1	-2	-1	108	28	10	10	156	-190	-34
Average	1	-1	0	111	34	6	6	157	-189	-32









MBR0065 Page 1 of 1 7/21/2017 12:51:06PM